POLYWARM® COATED CALORIFIER WITH INTEGRATED HEAT PUMP











APPLICATION

Production and storage of domestic hot water (DHW)

Mild steel Polywarm® coated (Attestation ACS - SSICA - DVGW - W270 - WRAS)

HEAT PUMP

The water inside the tank is warmed up by an integrated insulated compressor heat pump, equipped with external condensing coil. A 1500 Watt electric resistance with "BOOST" option is already installed. Electronic central unit with graphic display allows controlling and planning

INSULATION

High thermal insulation with ecological polyurethane hard foam.

EXTERNAL LINING

Upper cover and flange cover in ABS.

CATHODE PROTECTION

Magnesium anode.

DRĂIN

External confluence through drain connection.

GASKET- FLANGE PLATE

Silicone gaskets suitable for water intended for human consumption (tested according to 98/83/CE), max temperature up to 200°C. Mild steel Polywarm® coated flange plate with electrical immersion resistance

WARRANTY

5 years (tank)

Sée general sales conditions and warranty for electrical parts.

ACCESSORIES AND SPARE PARTS

See Accessories section for the entire list.







Efficienza Innovazione MCE - EXPOCOMFORT



BOLLYTERM® HP

ENERGY CLASS





	Net volume Room heated by heat temperature			ErP Energy efficiency class	Ignition time (Air temperature 20 °C -	Electric integration	Maximum absorption	
Model	pump	output	C.O.P.	(Reg EU 812/2013)	Water temperature from 15 °C to 55 °C)	power	Heat pump	Total
	[lt]	[°C]			[min]	[W]	[W]	
200	176	-5/+43 2,98(*)		A+	236'	236′ 1500		2305
300	264	-5/+43	2,91(*)	A+	353'	1500	805	2305

(*) Data obtained under the following conditions (T air 20 $^{\circ}$ C - T water from 15 $^{\circ}$ C to 55 $^{\circ}$ C)

INTEGRATED HEAT PUMP

The Bollyterm HP produces DHW thanks to the heat energy naturally present in the air, allowing considerable energy savings. The functioning of the heat pump is based on the exploitation of a particular ecological gas (R134a) that, through its compression and expansion, ensures high performance and cost efficiency.

The energy (heat) is transferred from the air to the water through a condenser coil wrapped outside the tank, avoiding any

possible contact between the fluid and the sanitary water, ensuring therefore maximum hygiene and safety.

The output is indicated by the coefficient of performance C.O.P. indicating the relation between used and obtained energy.

Power supply	Max water temperature	Coolant type	Coolant Pressure	Max ducts length/ Max static P	Minimum pipes diameter	Acoustic level
[V / Ph / Hz] [°C]		[tipo]	[g]	[m / Pa]	[mm]	[dB]
220-240 / 1 / 50	60	R134a	800	8/60	180	59 (*)

^(*) Test complaint with European standard EN 12102:2013 - EN ISO 3741:2010



ACCESSORIES

Flectric immersion heater

Licotilo illillici sioli licatei						
		Ø				
Art. Nr.	Power	connection				
		[mm]				
5221000000103	1,5 kW	75-140				
5221000000066	3 kW	75-140				



Thermometer

Art. Nr.
5032240000107
5 units box



Titanium electronic anode

See Accessories section





POLYWARM® COATED CALORIFIER WITH INTEGRATED HEAT PUMP

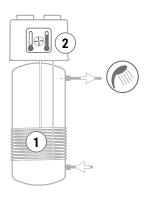






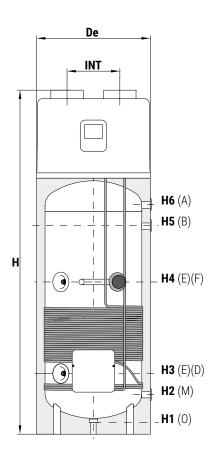




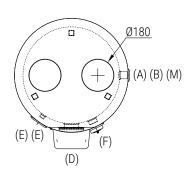


See TECHNICAL SUPPORT chapter for example of installation

- 1 External to the storage, condensator coil avoiding any contact between coolant D.H.W.
- Electronic central unit (included):
 set point hot water
 self check
 anti-legionellosis treatement
 operating programs
 "BOOST" mode



Domestic hot water circuit outlet 1" F						
Recirculation 1" F						
Flange for inspection Ø 75 mm / Electric immersion heater						
Probe 1/2" F						
Magnesium anode 1"1/4 F						
Domestic cold water circuit inlet 1" F						
Drain 1" 1/4 F						



Model	Volume
	[lt]
200	205
300	293

De	INT	Н	H1	H2	Н3	H4	H5	H6
				[mm]				
640	340	1585	71	240	350	800	815	925
640	340	1960	71	240	350	860	1190	1300

